Bidirectional Single Phase Off-line Inverter Plus Series





Bidirectional, Modular, Single Phase, Off-Line Solar inverters in 3.6 KW to 6 KW per unit for Off-Grid & Weak-Grid Applications (European and North American Models)

The P311 Series (ESIBO1P), offers 2 modular inverters in 3.6 KW and 6 KW (6KW unit is also available in 120V version) ideally suited for applications where energy feed-in to the grid is required.

Features include among others, the possibility of dual output to prioritize critical load over standard load in case of low battery conditions.

Units may be connected in parallel (up to 9) to increase power in single phase or in three phase configurations.

The P311 series include Dry contact, Cloud communication and BMS RS485 and WiFi communication to connect by hardware or software to other control devices while providing an easy web interface to the end-user.

The ESIBO1P™ Inverter Series

The ESIBO1P inverters are built in modules of 3W, 6KW each that can be connected in parallel in single or three phase configurations to reach a maximum power of 1 x 55.8KW (9 x 6.5 KW) in single phase or 3x19.5KW (3 x 3 x 6.5KW) in three phase configuration.

The ESIBO1P inverters are battery agnostic allowing them to be used with any type of battery (Lead Acid, ELA, Lithium, ...). The ESIBO1P inverters operate modular battery units that can also be increased based on client needs. They allow the user to gradually upgrade in either power or Battery size at will in order to gradually adapt the system with his growing energy needs.

The ESIBO1P inverters are fitted with a WiFi wireless connection that connects the client to an application allowing him to remotely monitor his energy system. They are highly compact and efficient allowing substantial savings in space and energy.

The ESIBO1™ Inverters exceptional design meets basic modern requirements in terms of energy efficiency and environmental friendly applications for homes and small businesses.

E24's inverters employ transformerless high-frequency technology to offer the highest efficiency while remaining silent during its operation.

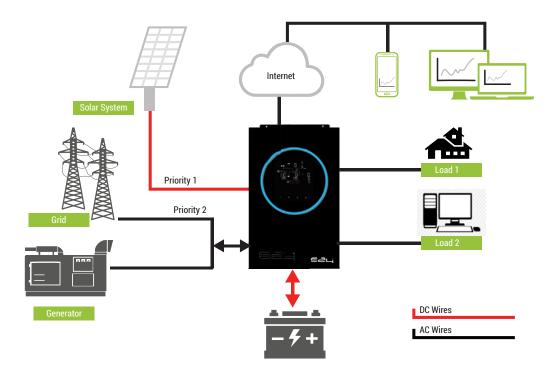
- DUAL AC input (ESIBO1P-8KI, ESIBO1P-11KI)
- 90 to 500 Vdc solar input
- Super compact
- Works with or without solar panels
- Wide Utility/Generator input voltage
- Intuitive large LCD display
- Seamless unattended operation
- Seamless unattended operation
- Pure Sine Wave Output
- 200% start-up power (overload) capacity
- Up to 97 % efficiency
- Unity power factor
- Up to 9 Units in Parallel
- Multiple Communication Ports (RS485, CAN-BUS, RS232, Dry Contact for BMS)
- Battery Equalization to extend battery life
- USB-ON-THE-GO function
- Easy Replaceable Fans
- OPTIONAL Automatic control of Generator
- Can be combined for single or three phase operation



ESIBO1P-3K6I ESIBO1P-6KI ESIBO1P-6KD

The ESIBO1P™ Unmatched Features

The ESIBO1™ Hybrid Inverter Series is engineered to adapt to almost multiple existing number of energy sources in a manner to optimise energy costs and minimize generator operation while offering immediate power backup to the user.



E24 Bidirectional inverter with Dual Output Topology

Works with or without solar panels

The ESIBO1P inverters charge the batteries from either the solar energy or the utility supply/back-up generator. If you do not install solar panels, the unit will still operate by only charging from your utility/generator. Off-course we recommend that you install solar panels in order to save on the cost of fuel and utilities.

Wide Utility/Generator input voltage

The ESIBO1P inverters accept a wide range of input voltage to remain fully compatible with your utility and generator voltage outputs

Intuitive large LCD display

The ESIBO1P inverters have a built in LCD display that provide intuitively all the data about the generated, stored or consumed energy.

Super compact - Fits Anywhere

The ESIBO1P inverters are wall mounted taking only 40cm height by 30cm width on your wall. The battery can be installed at a few meters away in an attic or an unused space in your home or business.

Programmable priority of energy sources:

The ESIBO1P™ may be programmed by default to priorities the energy source available to either supply the load directly or charge the batteries. Any unused renewable energy generated may be fed back to the grid for Net-meetering benefits. Other priority configurations can be programmed at will.

Seamless, easy operation:

The ESIBO1P TM is engineered to operate without any user intervention. There is no need to push any buttons or understand how it works. It simply does.

Strong Overload Capability

The ESIBO1™ Hybrid Inverter is capable of handling overloads of 110% - 125% / 150% for 10s / 5s respectively.

Power Walk In

Power Walk In function allows the rectifier of each unit to be turned on progressively and in sequences in order to avoid the sudden load on generators.

Dry Contacts

The ESIBO1™ Series includes dry contacts that can be used to trigger certain actions like the automatic start-up of a diesel generator when battery is low and its shutdown when battery is charged.

Comprehensive Communication Options

Communications options include: RS232, RS485, Modbus (option), SNMP adaptor (Option), Dry Contacts, Wifi



Low input current total harmonic distortion (THDi)

The ESIBO1™ Hybrid Inverter Series actively manages the input current total harmonic distortion (THDi) at a low level (2 percent at 100 percent load). E24's unique technology neutralizes the emission of harmonics at the input of the Hybrid Inverter system, providing greater reliability of operations for circuit breakers and extending the overall service life of the equipment. Low harmonic distortion saves unnecessary over sizing of gensets, cabling and circuit breakers, avoids extra heating of input transformers and extends the overall service life of all Hybrid Inverter stream components.

DSP Technology

The ESIBO1™ Hybrid Inverter is built on advance Digital Signal Processing technology in order to provide high performance steady and accurate operation over its lifetime while offering outstanding efficiency (up to 96% in online mode).

Standards

The ESIBO1P™ Hybrid Inverter complies to EN 60950-1 standards.

Intelligent Battery Management

The ESIBO1™ Hybrid Inverter includes an intelligent battery charger that includes a float/boost charger and a dynamic cut-off level that reduces battery maintenance and improves battery life.

Modularity up to 9 units

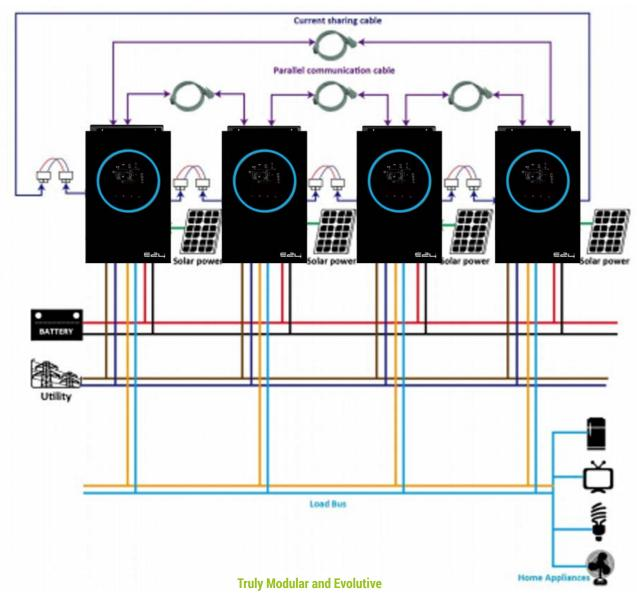
Up to 9 units can be positioned in parallel (refer to the specifications of each model) to provide an maximum power out in either single-phase or three-phase configurations.

Wide Solar Input Voltage Range

Most inverters of small power capacity have an input voltage from solar PVs limited to 100-150Vdc maximum. This limits the numbers of Solar panels that be installed in series rather than in parallel which decreases the energy generation performance. The ESIBO1P inverters can accept Solar input voltage from 90 to 450Vdc (MPP tracking). Max Solar DC voltage is 500Vdc.

Fully Protection

The ESIBO1P is fully automated with large number of protection features built-in. The unit includes surges arrestors and input fuses to protect against input surges. The unit also includes overload protection circuitry that is easily user resetable in case of inadvertently connecting a load above the unit capacity.



Pure Sine Wave Output

The unit provides an impeccable Sine wave output with no noise or any possible interference with your appliances or equipment.

200% start-up power capacity

When turning on electrical equipment, some have high in-rush current at start-up. Air conditionning units, pumps, motors, lazer printers, photocopiers, are typical examples of highh inrush curent equipment. The ESIBO1P are capable of providing twice the rated capacity of the inverter during the starting up of your equipment allowing you to save on the size of the inverter required.

Up to 96 % efficiency

The ESIBO1P use the latest high frequency SPWM technology to provide the highest operation efficiency bring the highest possible return on investment.

Unity power factor

An inverter of 3KVA with a power factor of 0.8 is in reality a 2.4KW inverter. E24 inerters are rated a unity power factor delivering 3KW for 3KVA inverters and 5KW for 5KVA inverter and so on.

Multiple Communication Ports (Wifi, RS485, RS232, Dry Contact for BMS)

Communication ports are used to exchange information between different systems in order build a fully integrated solution. When using lithium batteries, it is necessary for the batteries to exchange information with the inverter. Similarly, when using an E24 optional Energy Storage controller, it is necessary for the controller to read information from the inverter and battery for it to take the proper decisions (for example start the generator etc...)

Battery Equalization to extend battery life

When operating multiple batteries in series for a given time, some batteries may be slightly more charged than others. As a result the entire system may loses some of its performance due to the fact that batteries are not 100% equal to each other. The ESIBO1P includes an internal algorithm that forces batteries to equalize which substantially increase system performance and battery life.

USB-ON-THE-GO function

The ESIBO1P include a USB port to plug a USB drive in order to download historical data of the system that can be used for analysis and to rapidly program the inverter from a laptop.



USB-ON-THE-GO Function

Dual Output (ESIBO1P-6KI Only)

ESIBO1P-6KI has 2 separate outputs allowing the user to perform load management where one output is at a higher priority than the other. This offers users the option to disconnect one output in the event where battery is starting to deplete in order to extend runtime on the priority output.

Easy Replaceable Fans

One of the components that must be replaced with time on inverters are the fans that run continuously. These fans must be easy to replace in order to avoid downtime. The ESIBO1P is engineered in a way to allow easy replacement of the fans with minimal complexity and downtime.

OPTIONAL Automatic control of Generator

When used with the E24 optional Energy Controller it is possible to automatically start and stop an auxiliary generator in the event where the power drawn by the load either exceeds a preset level or when batteries start to be depleted.

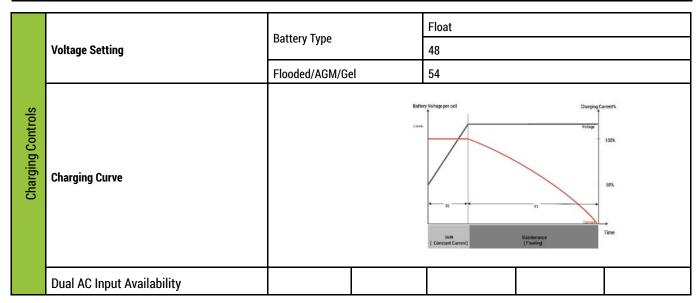
The controller will automatically shuts down the generator when the load is decreased below the preset maximum load or when the battery capacity is restored.



ESIBO1P[™] Technical Specifications (European Models in 230Vac)

	Inverter Model	ESIBO1P-3K6I	ESIBO1P-6KI	
	Input Voltage Waveform	Sinusoidal (utility or generate	r)	
	Nominal Input Voltage	230Vac		
	Low Loss Voltage	170Vac±7V (UPS); 90Vac±7V (Appliances)		
	Low Loss Return Voltage	180Vac±7V (UPS); 100Vac±7V (Appliances)		
	High Loss Voltage	280Vac±7V		
	High Loss Return Voltage	270Vac±7V		
Suc	Max AC Input Voltage	300Vac		
icatic	Nominal Input Frequency	50Hz / 60Hz (Auto detection)		
Line Mode Specifications	Low Loss Frequency	40±1Hz		
	Low Loss Return Frequency	42±1Hz		
Moc	High Loss Frequency	65±1Hz		
Line	High Loss Return Frequency	63±1Hz		
	Output Short Circuit Protection	Circuit Breaker		
	Efficiency (Line Mode)	>95% (Rated R load, battery	full charged)	
	Transfer Time	10ms typical (UPS); 20ms t	ypical (Appliances)	
	Power Limitation	Rated Power 50% Power -	90V 170V 280V Input Voltage	
	Charging Algorithm	3-Steps		
	Utility Charging Mode			
	Programmable Utility Charging Current (A)	100	120	
fications	Max. Battery Charging Current (A)	100	120	
ifica	Charging Floating Voltage	54Vdc		
Charge Mode Specii	Solar Charging Mode	Solar Charging Mode		
ode	Maximum Solar Charging Current (MPPT)	100	120	
ge M	# of MPPT x Max. PV Array Power (Wp) per MPPT	1 x 5000	1 x 6500	
Char	System DC Voltage	48 Vdc		
	Max. PV Array Open Circuit Voltage	500Vdc (MPPT from 120 Vdc to 430 Vdc)		
	Standby Power Consumption	2W		
	DC Voltage Accuracy	+/-0.3%		
	Communication Interface	USB, RS232, RS485, Wifi, Dry Contact		
tions	Safety Certification	CE		
General Specifications	Operating Temperature Range	0°C to 50°C		
	Storage temperature	-15°C~ 60°C		
Jenera	Dimension (D*W*H), mm	140x295x468		
	Net Weight, kg	11	12	

	Inverter Model	SIBO1P-3K6I	ESIBO1P-6KI
	Rated Output Power	3.6KVA / 3.6KW	6KVA / 6KW
	Maximum # of Units in Parallel Operation	9	
Invert Mode Specifications	Output Voltage Waveform	Pure Sine Wave	
	Output Voltage Regulation	230Vac±5%	
	Output Frequency	50Hz	
	Peak Efficiency	90%	
	Surge Power	5s@≥150% load; 10s@110%~150% load	
	Surge Capacity	2x rated power for 5 seconds	
	Nominal DC Input Voltage	48Vdc	
	Cold Start Voltage	46.0Vdc	
	Low DC Warning Voltage @ load < 20% @ 20% ≤ load < 50% @ load ≥ 50%	44.0Vdc 42.8Vdc 40.4Vdc	
	Low DC Warning Return Voltage @ load < 20% @ 20% ≤ load < 50% @ load ≥ 50%	46.0Vdc 44.8Vdc 42.4Vdc	
	Low DC Cut-off Voltage @ load < 20% @ 20% ≤ load < 50% @ load ≥ 50%	41.0Vdc 40.8Vdc 38.4Vdc	
	High DC Recovery Voltage	58Vdc	
	High DC Cut-off Voltage	60Vdc	
	No Load Power Consumption	<50W	
	Saving Mode Power Consumption	<15W	





ESIBO1P[™] Technical Specifications (North American Models in 120Vac)

	Inverter Model	ESIBO1P-6K5D		
	Input Voltage Waveform	Sinusoidal (utility or generator)		
	Nominal Input Voltage	120Vac		
	Low Loss Voltage	85Vac±7V (UPS); 90Vac±7V (Appliances)		
	Low Loss Return Voltage	90Vac±7V (UPS); 80Vac±7V (Appliances)		
	High Loss Voltage	140Vac±7V		
	High Loss Return Voltage	135Vac±7V		
suo	Max AC Input Voltage	150Vac		
Line Mode Specifications	Nominal Input Frequency	50Hz / 60Hz (Auto detection)		
) Decif	Low Loss Frequency	40±1Hz		
de St	Low Loss Return Frequency	42±1Hz		
Mo	High Loss Frequency	65±1Hz		
Lig ,	High Loss Return Frequency	63±1Hz		
	Output Short Circuit Protection	Circuit Breaker		
	Efficiency (Line Mode)	>92% (Rated R load, battery full charged)		
	Transfer Time	10ms typical (UPS); 20ms typical (Appliances)		
	Power Limitation	S0% Power 90V 170V 280V Input Voltage		
	Charging Algorithm	3-Steps		
	Utility Charging Mode			
ω	Programmable Utility Charging Current (A)	120		
ications	Max. Battery Charging Current (A)	120		
Siffice	Charging Floating Voltage	27Vdc 54Vdc		
Specifi	Solar Charging Mode			
Charge Mode	Maximum Solar Charging Current (MPPT)	120		
ge N	# of MPPT x Max. PV Array Power (Wp) per MPPT	2x4000		
Char	System DC Voltage (Vdc)	48		
	Max. PV Array Open Circuit Voltage	250Vdc (MPPT from 90Vdc to 230Vdc)		
	Standby Power Consumption	2W		
	DC Voltage Accuracy	+/-0.3%		
S	Communication Interface	USB, RS232, RS485, Wifi, Dry Contact		
ation	Safety Certification	UL		
General Specifications	Operating Temperature Range	0°C to 50°C		
	Storage temperature	-15°C~ 60°C		
	Dimension (D*W*H), mm	147 x 433 x 554		
g	Net Weight, kg	18.4		

	Inverter Model	ESIBO1P-6K5D		
	Rated Output Power	6.5KVA / 6.5KW		
	Maximum # of Units in Parallel Operation	6		
	Output Voltage Waveform	Pure Sine Wave		
	Output Voltage Regulation	120Vac±5%		
	Output Frequency	50Hz / 60Hz (Auto-sensing)		
	Peak Efficiency	93%		
	Surge Power	5s@≥150% load; 10s@110%~150% load		
ડા	Surge Capacity	15KVA		
ation	Nominal DC Input Voltage	48Vdc		
ecific	Cold Start Voltage	46.0Vdc		
Invert Mode Specifications	Low DC Warning Voltage @ load < 20% @ 20% ≤ load < 50% @ load ≥ 50%	44.0Vdc 42.8Vdc 40.4Vdc		
	Low DC Warning Return Voltage @ load < 20% @ 20% ≤ load < 50% @ load ≥ 50%	46.0Vdc 44.8Vdc 42.4Vdc		
	Low DC Cut-off Voltage @ load < 20% @ 20% ≤ load < 50% @ load ≥ 50%	41.0Vdc 40.8Vdc 38.4Vdc		
	High DC Recovery Voltage	58Vdc		
	High DC Cut-off Voltage	60Vdc		
	No Load Power Consumption	<50W		
	Saving Mode Power Consumption	<15W		
	Voltage Setting	Battery Type	Float 48	
		Flooded/AGM/Gel	54	
Charging Controls	Charging Curve		Battery Voltage per cell Charging Carrent, Voltage 100% Solv Wainterance (Floating) Time	



No

Dual AC Input Availability

Hybrid Storage Inverter Battery

E24 Modular Range Of Products For Building Easy, Flexible & Evolutive Solutions

E24 products dynamically evolve with the lifestyle and work style of its customers while easing the installation process.

E24 products are conceived in modules allowing for an easy upgrade to adjust with the needs of the customers. Being modular and easy to connect E24 products allow installers to easily configure the required modules for an optimal solution while offering easy upgrade options.



Ordering Information

Ref Number	Description
ESIB01P-3K6I	Mod. Solar Bi-direct. Inverter, 48Vdc, 3.6KW, 1 Ph., 230V, 50/60Hz, 5KWp, 500Vdc, Cloud Mon., USB,RS485, RS232,WiFi, Dry
ESIB01P-6KI	Mod. Solar Bi-direct. Inverter, 48Vdc, 6KW, 1 Ph. ,Duel output, 230V, 50/60Hz, 6.5KWp, 500Vdc, Cloud Mon., USB,RS485, RS232,WiFi, Dry
ESIBO1P-6KD	Mod. Solar Bi-direct. Inverter, 48Vdc, 6KW, 1 Ph. 120V or 2Ph 208V ,output 208V, 50/60Hz, 6KWp, 450Vdc, Cloud Mon., USB,RS485, RS232,WiFi, Dry









www.e24solutions.com